

ACCELERATE EXECUTION, ENHANCE OPERATIONS.

Workforce Intelligence is a connected workforce solution design for maintenance, operations, and distribution center teams that leverages data from your existing systems and devices to deliver real-time insights, streamlined workflows, and boosts in visibility, quality, and productivity.



OPERATIONAL CHALLENGES



Manual, legacy process consistently fall short of growing customer demands

COMPLEXITY



Siloed systems, data, and communication make it hard to operationalize insights



Attracting and retaining a tech-savvy workforce demands intuitive technologies and growth opportunities

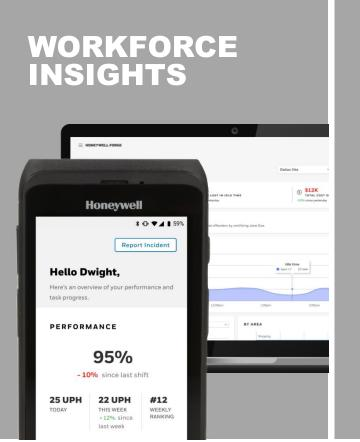


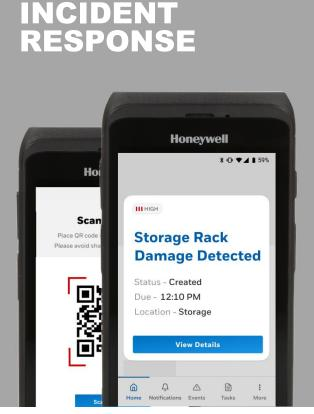
SOLUTION

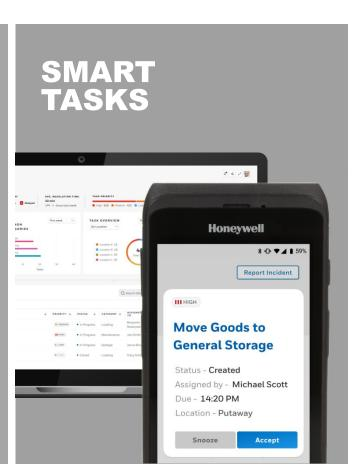
WORKFORCE INGTELLIGENCE

ACCELERATE EXECUTION, ENHANCE OPERATIONS.

Workforce Intelligence leverages data from your existing system to deliver insights, help you react to the unplanned, and execute workflows with ease.







SOLUTION OVERVIEW

WHAT?

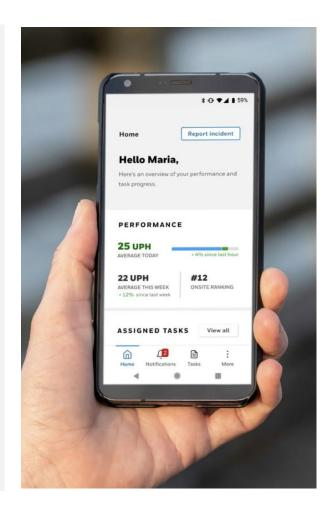
Workforce Intelligence is a connected workforce solution designed to streamline workflows and improve productivity for warehouse, operations, and maintenance teams.

WHO?

- WH&DC: Operators, Supervisors, and Associates within Floor Operations, Loading Dock, Value-Added Services, and Quality Control.
- Maintenance: Technicians, Supervisors, Engineers, and Manager for facility and equipment inspections, work instructions, and service requests.

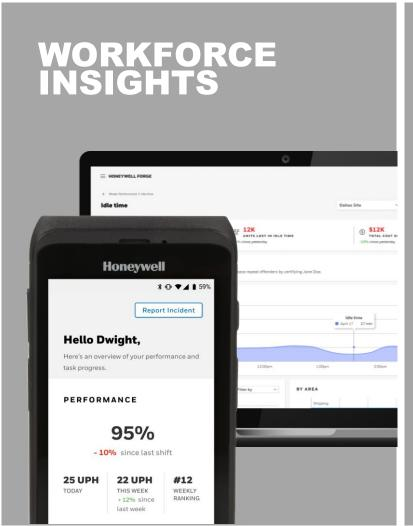
WHY?

- Boost Team Efficiency: Respond and position team members where they are needed most.
- Streamline Workflows:
 Prioritize and assign all device and system-generated tasks.
- Improve Line-of-Site:
 Give field team
 members operational
 visibility on-the-go.

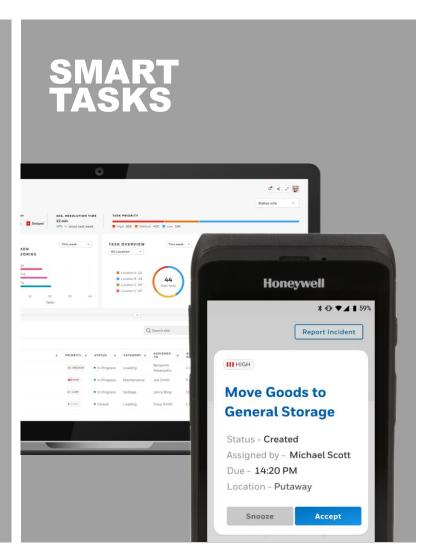


FEATURES

WORKFORCE INTELLIGENCE





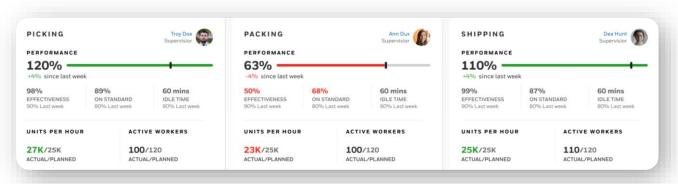


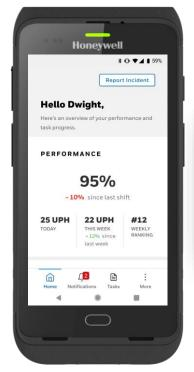
WORKFORCE INSIGHTS

MONITOR PERFORMANCE ACROSS SITES, INDIVISUALS, AND SYSTEMS ON WEB AND MOBILE

WORKFORCE PERFORMANCE

View performance and how it measures vs the plan for sites, areas, and individuals...



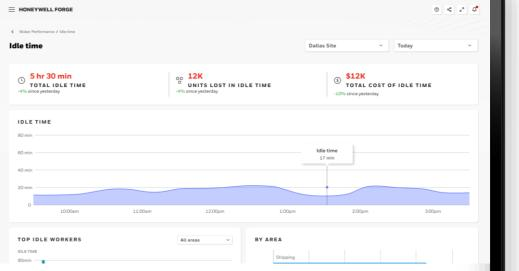


INSIGHTS ON-THE-GO

Review performance from your mobile device to quickly identify needs and react.



Trigger insights and alerts to your mobile device based on the parameters you define.

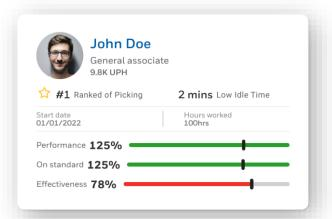


IDLE TIME DRILLDOWN

Monitor idle time throughout the shift and over time to gauge the right size of your team

WORKER PROFILE

Track individual productivity, match preferences to work, and identify training needs.



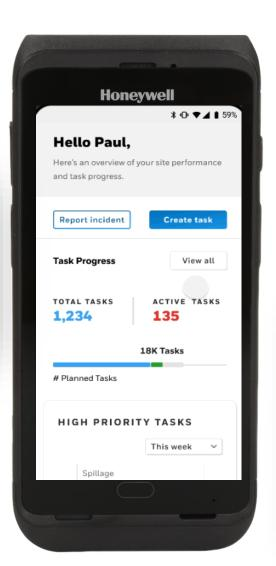
INCIDENT RESPONSE

RESPOND QUICKLY AND EFFICIENTLY TO INCDIENTS AND UNPLANNED EVENTS

REPORT THE UNPLANNED

Empower workers and OT/IT systems to report incidents from the floor with pre-defined templates.



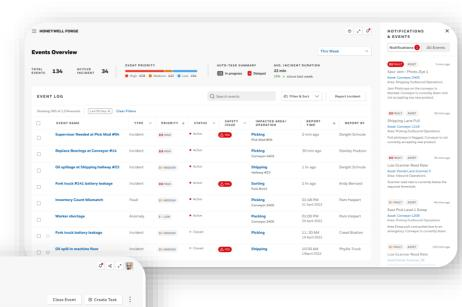


VIEW ACTIVE ISSUES

Understand what's going on at your site in Real-time.

Get actionable insights from the trends which occur over time and have a measurable impact on your Operations.

INCIDENT DETAILS



ASSIGN TASKS & RESOLVE

Reallocate your workforce to stay productive and address the most critical roadblocks preventing you from having your most productive shift ever

SMART TASKS

DIGITIZE WORK AND ASSIGN THE RIGHT WORKER THE RIGHT JOB AT THE RIGHT TIME

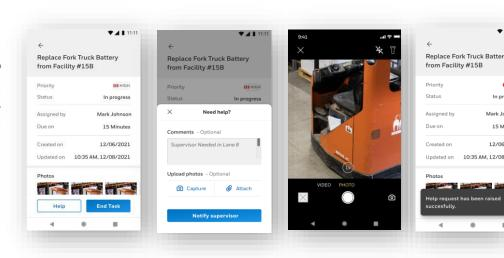
TASK TEMPLATES

Create templates for your most common standard and off standard activities.



IN-TASK HELP

Notify supervisors to communicate any blockers or help requests.





MOBILE TASK EXECUTION

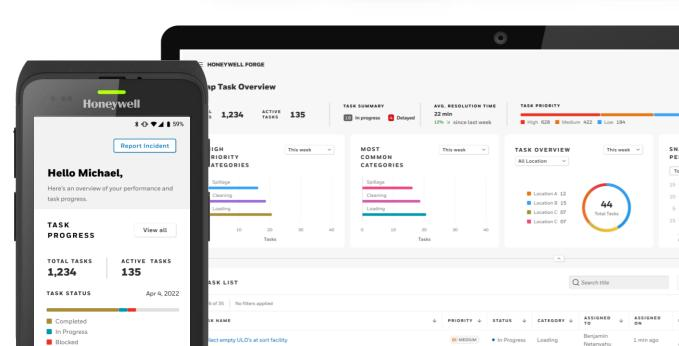
Quickly assign and execute tasks via desktop or mobile device.



Supports any device with Android OS 8 and above.

TASK ANALYTICS


Track execution, analyze trends, and identify areas for improvement.



ENTERPRISE APIS

CONSUME, CONTROL, AND CONNECT ENTERPRISE FUNCTIONALITY WITH YOUR EXISTING ENTERPRISE SYSTEMS





AUTOMATED EVENT REPORTING

Drive awareness, trend & impact analysis, and remediation directly from connected Operational Technologies

AUTOMATED TASK MANAGEMENT

Put your operational data to work by automatically creating detailed tasks using contextual information from connected assets, and always ensure you have the right person for the right job at the right time

AUTOMATED WORKFORCE INSIGHTS

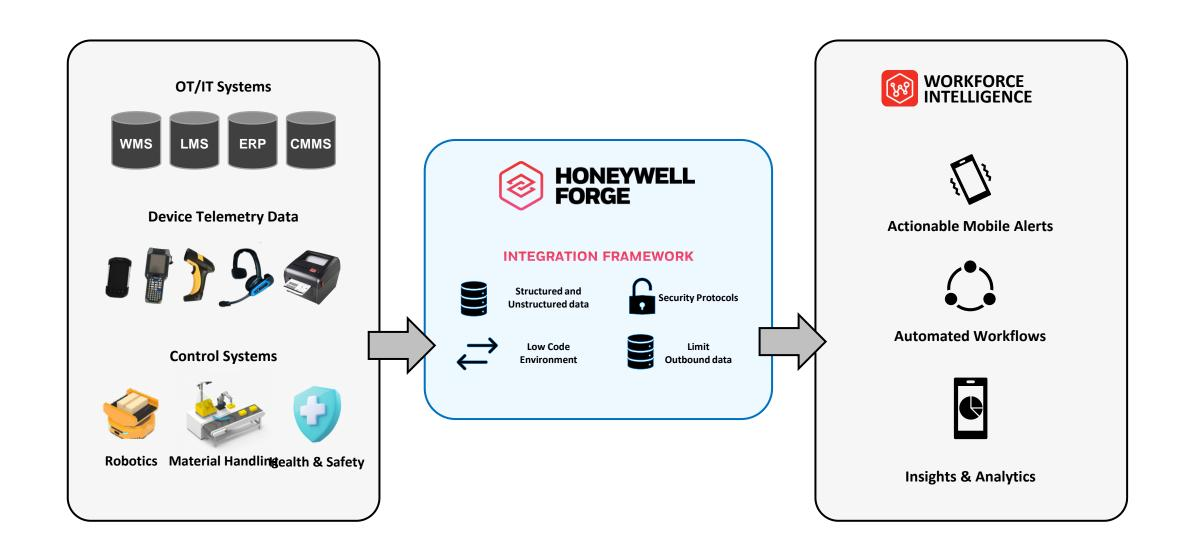
Leverage data from other operational systems to generate meaningful actionable insights from raw performance, time & attendance, order fulfillment, training, etc. data

Department - Packing South

View Details

ENTERPRISE INTEGRATION & DEPLOYMENT

EASILY CONNECT YOUR EXISTING TECHNOLOGY ECOSYSTEM TO INSTANTLY DRIVE CLOSED-LOOP OUTCOMES



STREAMLINING OPERATIONS

OPERATIONAL VALUE

PAIN-POINTS

- Paper-Based Forms, Tasks, Requests, etc.
- Constantly training new, younger workforce.
- Not able to make decisions using my data.



BENEFITS

- Digitize paper-based processes
- Modernize emulator and legacy warehouse and labor management systems
- Leverage device data to enhance your workforce management

VALUE

- Digitize activity for increased visibility
- Streamline operational workflows and communication
- Provide a modern experience your workers can be proud of.
- Enable data-driven decision making

USE CASES

WORKFLOWS

- Routine Inspections
- Daily Checklists
- Training & Coaching
- InventoryManagement
- Time & Attendance
- Value-Added Services

- Incident Reporting
- Service Requests
- Equipment Inspections
- In-Direct Activity
- Unplanned Downtime/Delays

INSIGHTS

- Site, Area, and Individual Performance
- Task & Incident Trends
- Top/Bottom Performers
- Idle Time Detection
- Late Start/Early End

- KPI/Performance Deviations
- TrainingOpportunities
- WorkerRecommendations
- Resource Load Balancing

PRODUCT DIFFERENTIATORS

KEY OUTCOMES

- Streamline operations, reducing manual tasks and enhancing overall efficiency
- Modernize the employee user experience
- Proactively prevent downtime and disruptions with configurable alerts
- Integrate multiple sites, systems, and departments into a unified enterprise view

COMPETITIVE DISTINCTIONS

- Flexible task and incidents templates to meet your specific business needs
- Seamless integration that doesn't require an overhaul of existing systems
- Incorporate employee activity and device data into your workforce management strategy



EMPOWER YOUR TEAMS ELEVATE OPERATIONS



Boost Team Efficiency

Respond to real-time information and position team members where they are most needed most.



Streamline Workflows

Prioritize and assign all device and system-generated tasks across sites, systems, and individuals.



Improve Line-of-Site

Give field team member real-time visibility into the activities across all your operations.

WALKTHROUGH

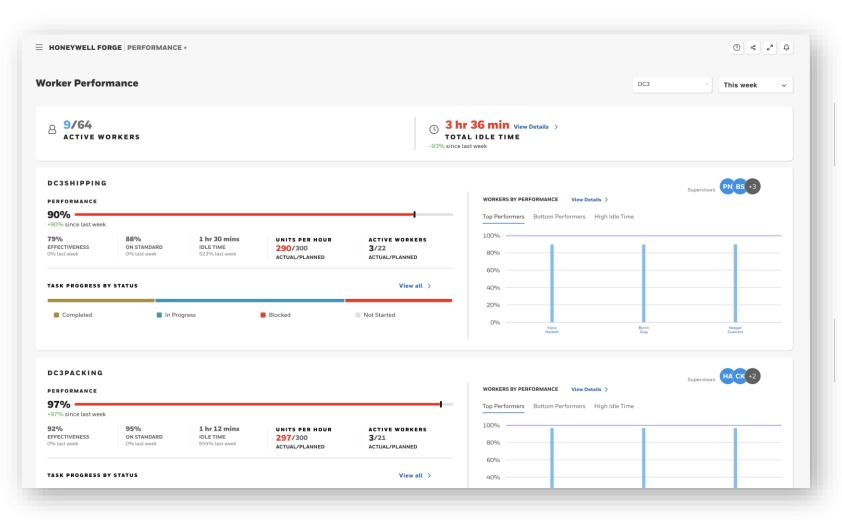
WORKER PERFORMANCE

VIEW AREA

PERFORMANCE



MONITOR PERFORMANCE ACROSS SITES, AREAS, SYSTEMS, AND INDIVIDUALS



IDLE TIME DRILLDOWN

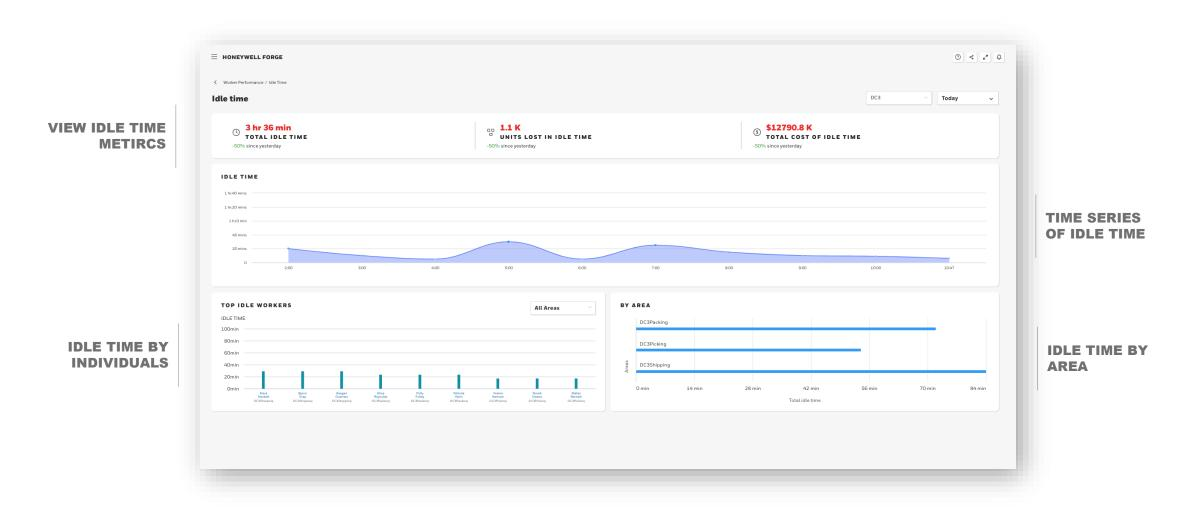
TOP & BOTTOM PERFORMERS

^{**}Dashboard can be used standalone using Smart Tasks or integrated with host systems (WMS, LMS, ERP, CMMS)

IDLE TIME DRILLDOWN



VIEW DETAILED METRICS AND QUANTIFY YOUR IDLE TIME



^{**}Dashboard can be used standalone using Smart Tasks or integrated with host systems (WMS, LMS, ERP, CMMS)

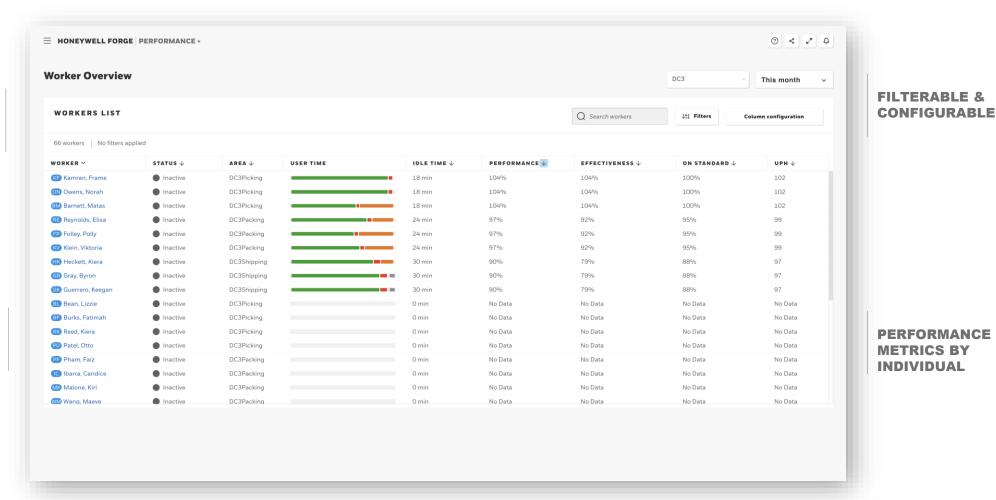
WORKER OVERVIEW



DETAILED LIST OF WORKERS IN THE FIELD AND CURRENT PERFORMANCE

ACTIVE WORKERS ON SHIFT

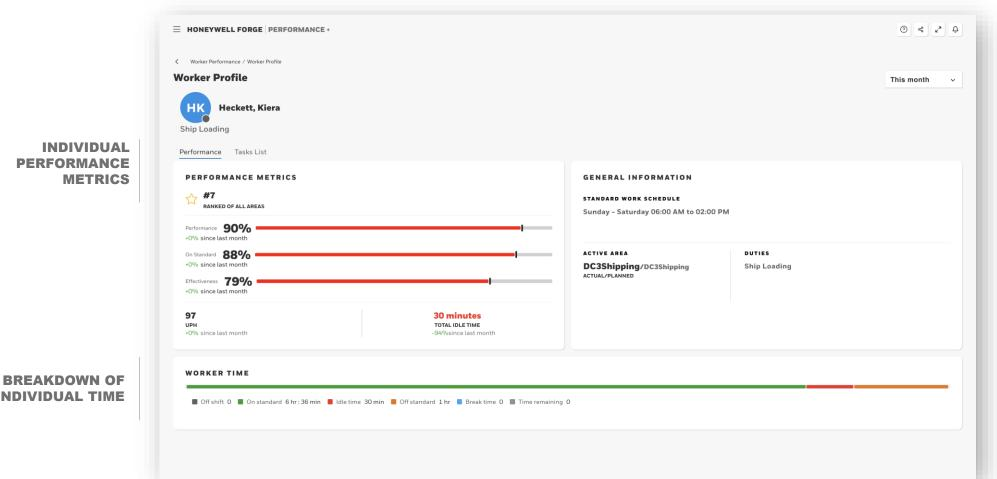
WORKER PROFILE DRILLDOWN



WORKER PROFILE DRILLDOWN



CONSOLIDATED VIEW OF INDIVIDUAL PERFORMANCE AND ACTIVITY



INDIVIDUAL DETAILS & SKILLS

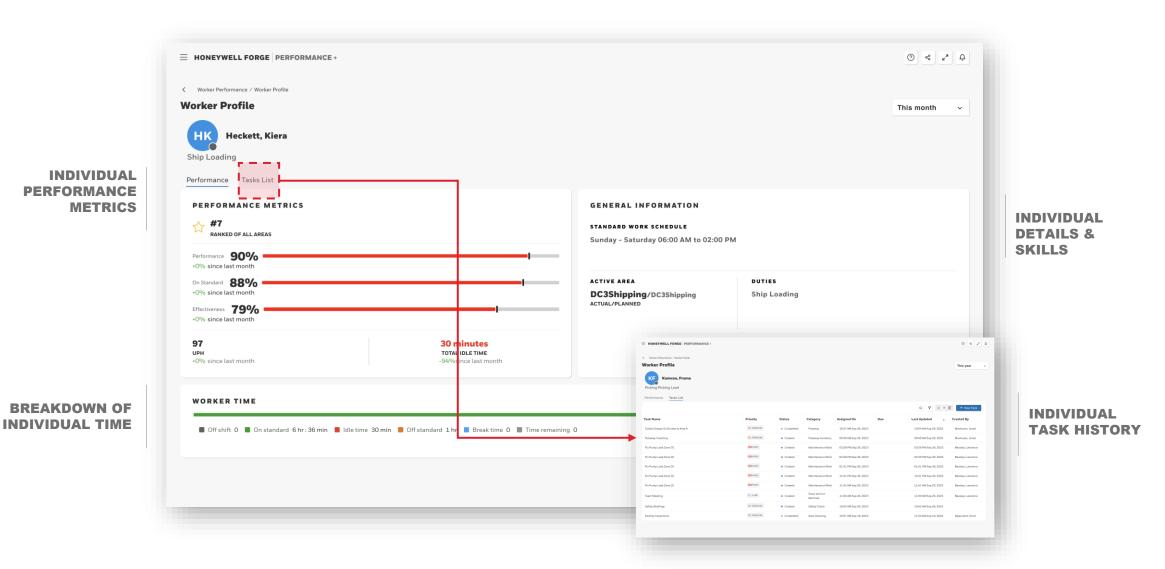
INDIVIDUAL TASK HISTORY

INDIVIDUAL TIME

WORKER PROFILE DRILLDOWN



CONSOLIDATED VIEW OF INDIVIDUAL PERFORMANCE AND ACTIVITY



^{**}Dashboard can be used standalone using Smart Tasks or integrated with host systems (WMS, LMS, ERP, CMMS)

SMART TASK OVERVIEW



ASSIGN THE RIGHT WORKER THE RIGHT JOB AT THE RIGHT TIME

③ ~ ~ ~ ↓ **Smart Task Overview** DC3 This year TASK SUMMARY TASK PRIORITY AVG. RESOLUTION TIME ACTIVE TASKS 6,316 1,677 -161 min 1596 In Progress 1190 Blocked ■ High 2593 ■ Medium 2981 ■ Low 742 HIGH PRIORITY CATEGORIES MOST COMMON CATEGORIES TASK OVERVIEW SMART TASK PERFORMANCE All Location Top Facilities Aisle/Bay/Level... 2073 Fulfillment Reallocation 6121 Shipping 1365 Total Tasks Picking 1317 Tacks TASK LIST Q Search title 뷰 Filter + Create New Task 1-20 of 6316 No filters applied TASK NAME ψ PRIORITY ψ $\mathsf{status} \downarrow$ CATEGORY \downarrow ASSIGNED TO \downarrow ASSIGNED ON DUE ψ LAST UPDATED 1 CREATED BY ψ 08:54 AM III MEDIUM Blocked Kiera Heckett 06:54 AM Oct 1, 2023 06:50 AM Oct 1, 2023 101025DC3 **Putaway Inventory** Oct 1, 2023 Replenish Printer 08:30 AM III MEDIUM Replenish Printer Media at Door 12 Completed Kiera Heckett 06:30 AM Oct 1, 2023 06:50 AM Oct 1, 2023 101025DC3 Media Oct 1, 2023

WIDGETS FOR TASK RELATED INSIGHTS

CREATE TASKS AND ASSIGN WORK

TASK HISTORY AND STATUS

HIGH LEVEL

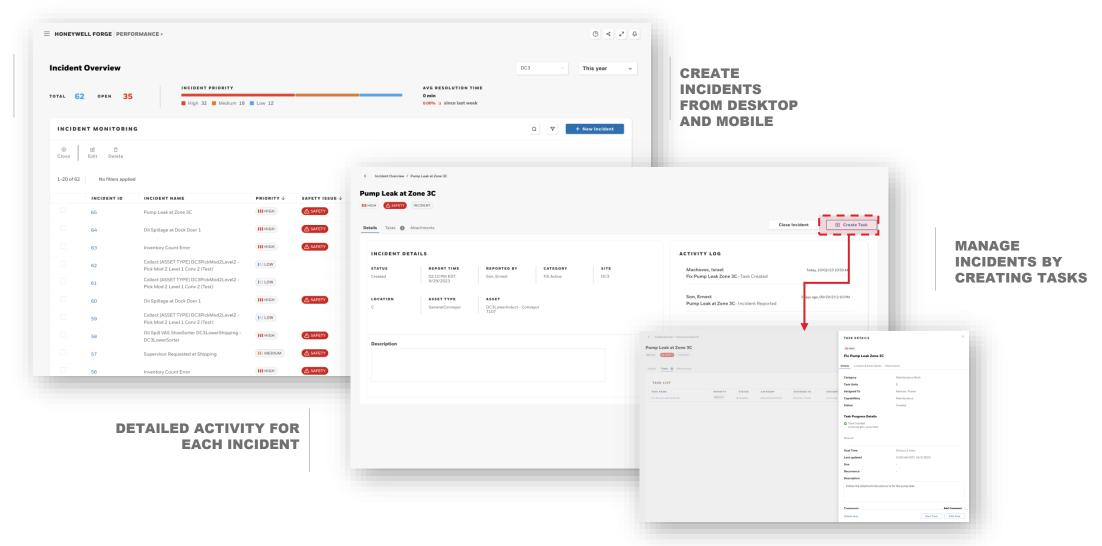
TASK OVERVIEW

INCIDENT OVERVIEW



RESPOND QUICKLY AND EFFICIENTLY TO INCDIENTS AND UNPLANNED EVENTS

LIST OF INCIDENTS AND UNPLANNED EVENTS

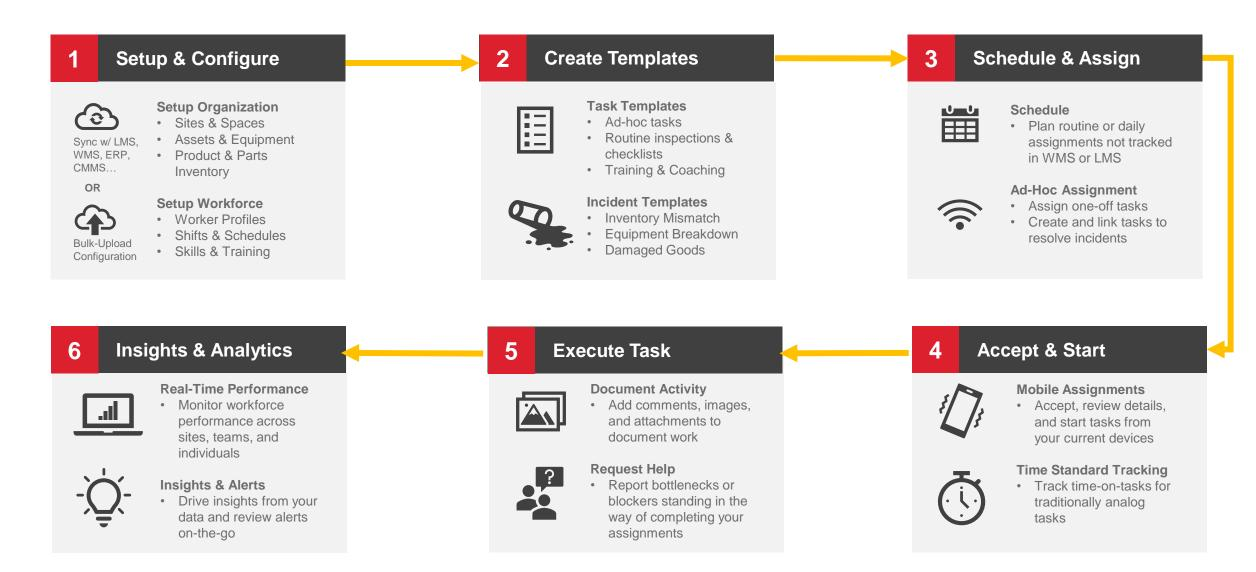


FEATURE DESCRIPTIONS

FEATURE	DESCRIPTION	BENEFIT	VALUE
Worker Performance	Monitor individual worker performance metrics.	Optimize task assignments and skill development.	Enhanced productivity and targeted training.
Worker Overview	View a comprehensive snapshot of worker activity.	Gain insights into worker contributions.	Improved task allocation and performance analysis.
Idle Time Drilldown	Analyze idle time to identify productivity gaps.	Reduce unproductive downtime.	Enhanced resource utilization and task efficiency.
Worker Profile Drilldown	Access detailed worker profiles.	Assign tasks based on skills and strengths.	Effective task allocation and skill development.
Smart Task Overview	Get an overview of ongoing tasks and progress.	Streamline task management and tracking.	Enhanced task coordination and efficiency.
Task Templates	Create and use templates for common tasks.	Standardize task assignment and execution.	Improved task consistency and time savings.
Incident Overview	Monitor incidents and workflow interruptions.	Swiftly respond to operational challenges.	Efficient incident management and resolution.
Incident Templates	Set up predefined templates for incidents.	Expedite incident reporting and resolution.	Faster incident handling and reduced downtime.
Supervisor Mobile	Access WFI features on mobile as a supervisor.	Manage tasks and incidents on the go.	Improved task oversight and quick decision-making.
Worker Mobile	Access WFI features on mobile as a worker.	Receive task assignments and report incidents.	Enhanced worker efficiency and real-time updates.

GETTING STARTED

HIGH LEVEL WORKFLOWS

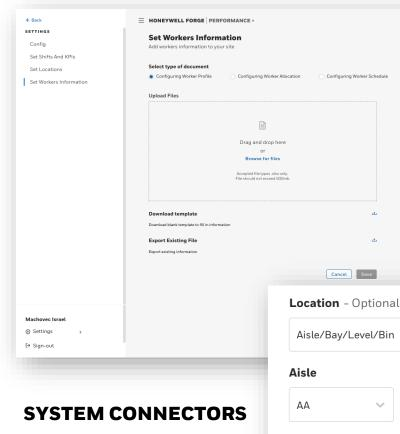


SIMPLIFIED SETUP

EASY TO SETUP, INTEGRATE, AND CONFIGURE FOR YOUR UNIQUE BUSINESS NEEDS

BULK-UPLOAD CONFIG

Bulk-upload configuration portal for common business objects.



SITE & ASSET HEIRARCHY

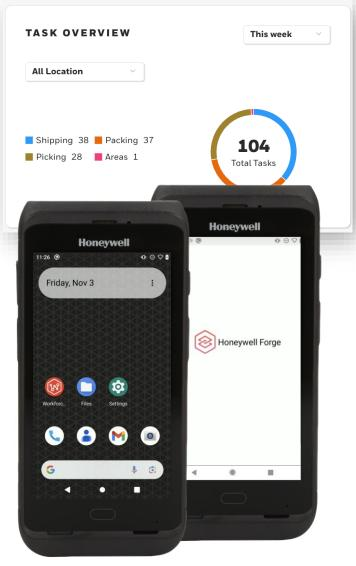
Map business objects from siloed systems into a common data model for reporting

MOBILE INSTALLATION

Easily install via Mobile Device Management Solutions

Connectors to host systems such as WMS, ERP, CMMS, and LMS

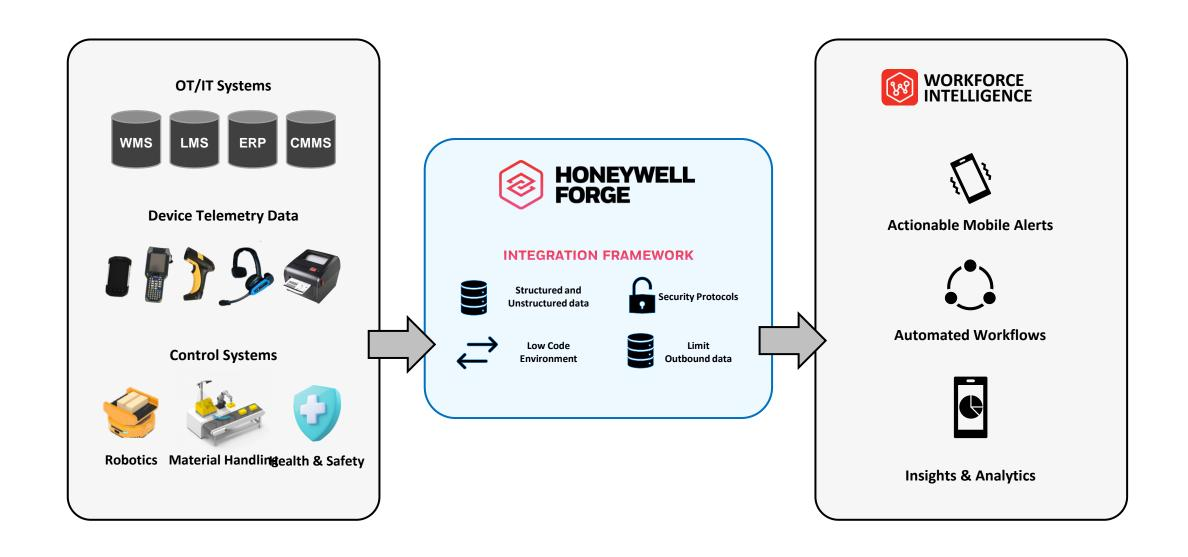
Aisle/Bay/Level/Bin				
Aisle	Вау	Level	Bin	
АА	v 12	B	~	~
Asset type - Optional			1	
None		~	2	



noneywell Confidential - ©2022 by Honeywell International Inc. All rights reserved.

INTEGRATION & DEPLOYMENT

EASILY CONNECT YOUR EXISTING TECHNOLOGY ECOSYSTEM TO INSTANTLY DRIVE CLOSED-LOOP OUTCOMES



THANK YOU